
BYOD and **Virtualization Horizons** Study



All respondents director or above

- U.S. enterprises with at least 1,000 employee
- Decision-making responsibility for mobile solutions

88% IT leaders who are seeing BYOD growth in the enterprise



78% Employees who have mobile device for work

3.3 Average number of connected devices per knowledge worker in 2014, up from **2.8** in 2012

3.3


2012

62% Enterprises that expect the share of employee-owned devices connecting to company networks to increase somewhat to significantly over the next two years



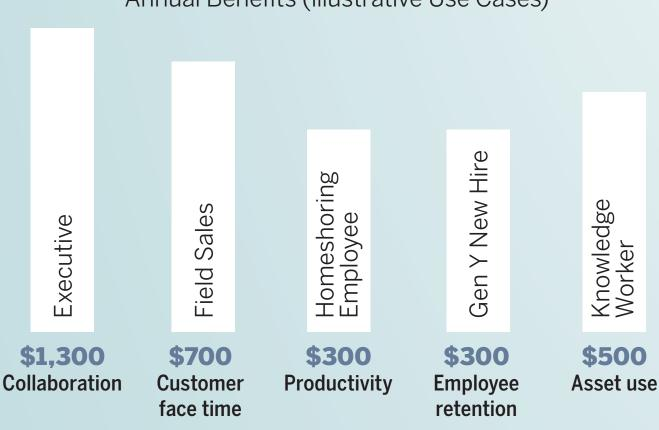
Consider BYOD somewhat or extremely positive for their companies

#1 Improved employee productivity, more opportunities to collaborate **#2** Preferred device means greater job satisfaction



41% Enterprises where most smartphones connected to the company network are employeeowned today

BYOD VALUE DEPENDS ON EMPLOYEE ROLE Annual Benefits (illustrative Use Cases)



EMPLOYEES WANT TO CONTROL THEIR WORK EXPERIENCE: TOP BYOD PRIORITIES



#1 Employees want an any-device, anywhere work style **(40%)**



2 Employees want to do personal activities during work and work activities during personal time **(38%)**



\$600 Average amount current Cisco BYOD employees pay for preferred devices to help control their work expierience